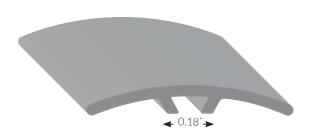
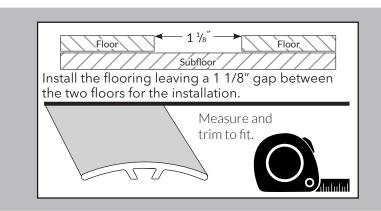


TRANSITIONINSTALLATION



Dimension: 1.59"w x 0.23"h

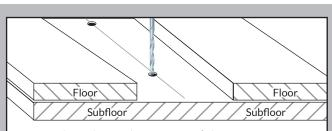


WATERPROOF MULTI-TRIM

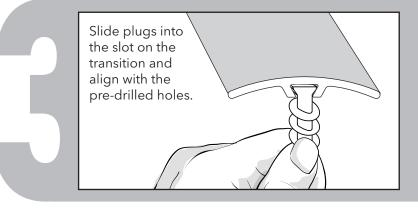
Multi-trim can be used for both floors of equal and unequal height. Can also be used as a surface reducer.

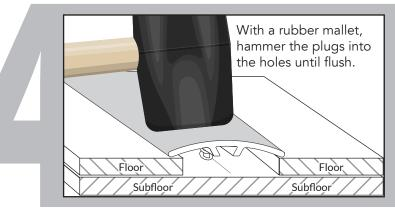
Automatically adjusts to varying heights.

Surface: Wear resistant **Core Material:** Rigid PVC



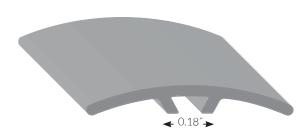
Draw a line down the center of the space between floors. Drill 1/4" holes along the line, approximately 15" apart, starting 2" from each side.



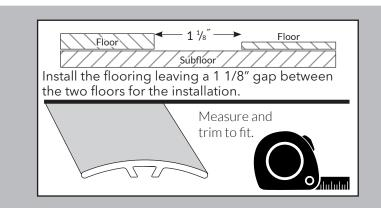




TRANSITIONINSTALLATION



Dimension: 1.59"w x 0.23"h



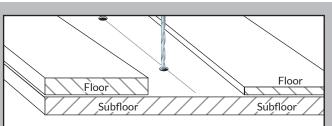
WATERPROOF

WATERPROOF **MULTI-TRIM**

Multi-trim can be used for both floors of equal and unequal height. Can also be used as a surface reducer.

Automatically adjusts to varying heights.

Surface: Wear resistant **Core Material:** Rigid PVC



Draw a line down the center of the space between floors. Drill 1/4" holes along the line, approximately 15" apart, starting 2" from each side.

